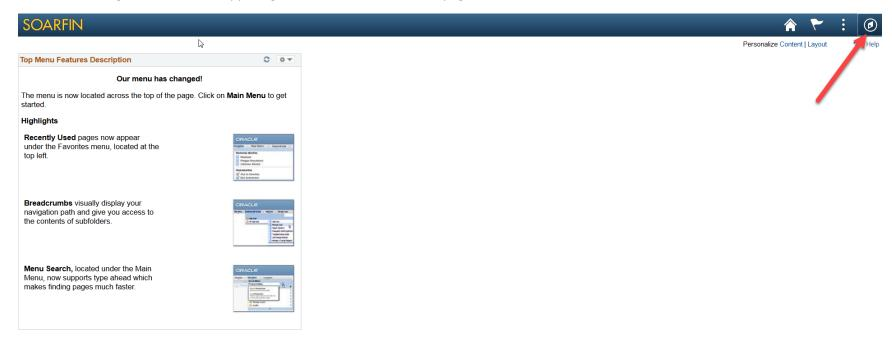
Navigation Options in SOARFIN 9.2

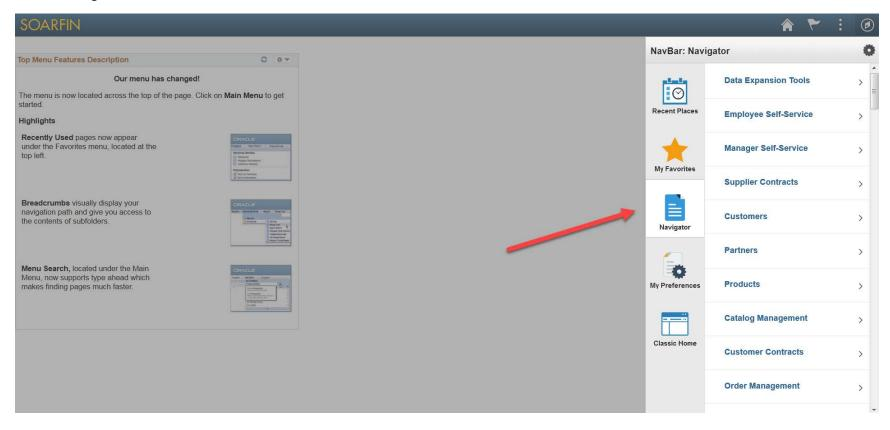
There are two options for navigating in SOARFN 9.2. They include the following:

1) Option 1 – Navigator. This is the PeopleSoft delivered option and is available to all users. It provides access to all menu options, provided the user has the necessary security access.

Click on the navigation icon in the upper right-hand corner of the homepage.

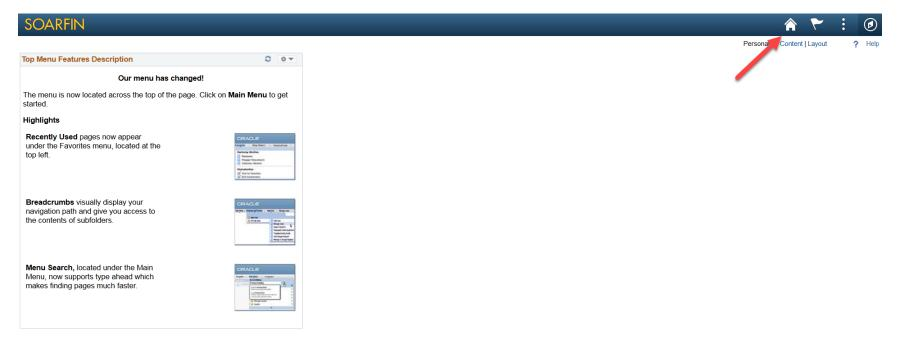


Click on Navigator icon and then select from the available menu items.



2) Option 2 – Navigation Tiles. This option was designed for campus users and provides access to frequently used menu options. However, this will not provide access to every link available to every user. It is only the links most commonly used by the majority of users. If the link that you are search for is not listed, you will need to use Option 1 to access it.

To access the tiles, click on the Home button



This directs you to the USM Department Fiscal Officer home page and the tiles here can be used to quickly access common menu items.

