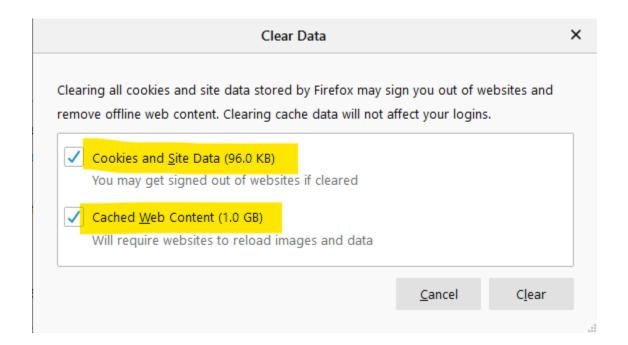
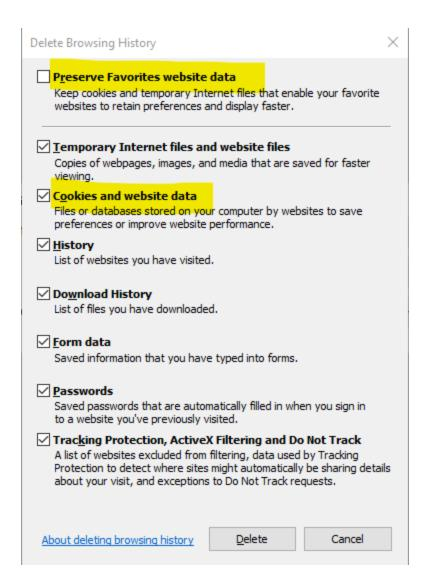
This is the option in Firefox under Options \rightarrow Privacy & Security.

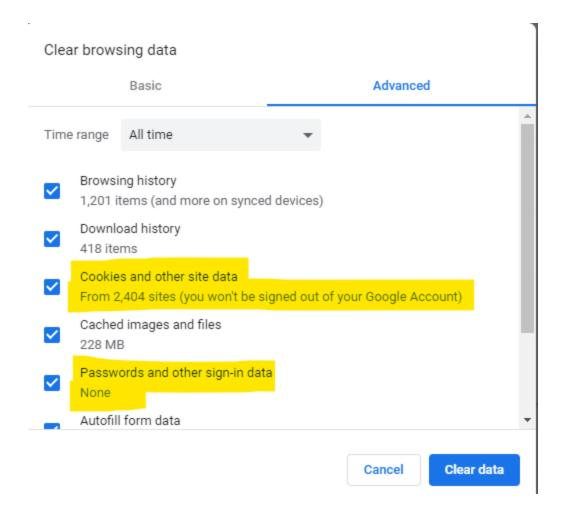




In Internet Explorer under Internet Options → Browsing History → Delete, they can uncheck Preserve Favorites website data and check Cookies and Website Data.



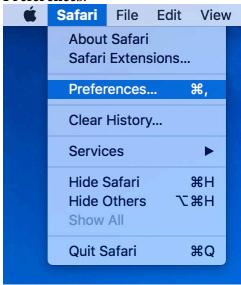
This is the option in Chrome under Settings → Advanced → Privacy and Security → Clear Browsing Data



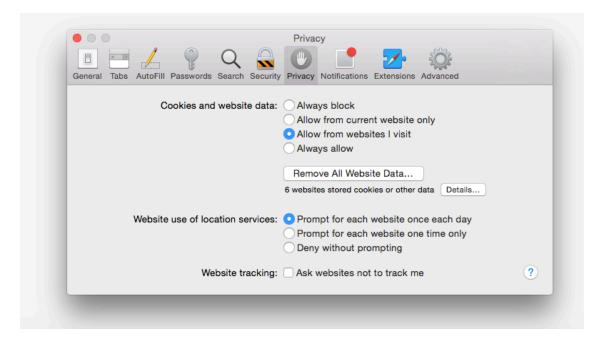
Safari

This document explains how to clear cache and cookies in Safari 8.0 to 10.0.

1. Click **Safari** in the upper left hand side of your screen. In the menu that appears, click **Preferences**.



2. In the window that appears, click the **Privacy** tab. Click the button **Remove All Website Data...**.



3. Click **Remove Now** in the pop up window that appears.

